# **Global Learning of Focused Entailment Graphs**

Jonathan Berant Tel-Aviv University Tel-Aviv, Israel jonatha6@post.tau.ac.il Ido Dagan Bar-Ilan University Ramat-Gan, Israel dagan@cs.biu.ac.il Jacob Goldberger Bar-Ilan University Ramat-Gan, Israel goldbej@eng.biu.ac.il

## Abstract

We propose a global algorithm for learning entailment relations between predicates. We define a graph structure over predicates that represents entailment relations as directed edges, and use a global transitivity constraint on the graph to learn the optimal set of edges, by formulating the optimization problem as an Integer Linear Program. We motivate this graph with an application that provides a hierarchical summary for a set of propositions that focus on a target concept, and show that our global algorithm improves performance by more than 10% over baseline algorithms.

## 1 Introduction

The *Textual Entailment (TE)* paradigm (Dagan et al., 2009) is a generic framework for applied semantic inference. The objective of TE is to recognize whether a target meaning can be inferred from a given text. For example, a Question Answering system has to recognize that *'alcohol affects blood pressure'* is inferred from *'alcohol reduces blood pressure'* to answer the question *'What affects blood pressure?'* 

TE systems require extensive knowledge of entailment patterns, often captured as *entailment rules:* rules that specify a directional inference relation between two text fragments (when the rule is bidirectional this is known as paraphrasing). An important type of entailment rule refers to *propositional templates*, i.e., propositions comprising a predicate and arguments, possibly replaced by variables. The rule required for the previous example would be '*X reduce*  $Y \rightarrow X$  affect *Y*'. Because facts and knowledge are mostly expressed by propositions, such entailment rules are central to the TE task. This has led to active research on broad-scale acquisition of entailment rules for predicates, e.g. (Lin and Pantel, 2001; Sekine, 2005; Szpektor and Dagan, 2008).

Previous work has focused on learning each entailment rule in isolation. However, it is clear that there are interactions between rules. A prominent example is that entailment is a transitive relation, and thus the rules ' $X \rightarrow Y$ ' and ' $Y \rightarrow Z$ ' imply the rule ' $X \rightarrow Z$ '. In this paper we take advantage of these global interactions to improve entailment rule learning.

First, we describe a structure termed an *entailment graph* that models entailment relations between propositional templates (Section 3). Next, we show that we can present propositions according to an entailment hierarchy derived from the graph, and suggest a novel hierarchical presentation scheme for corpus propositions referring to a target concept. As in this application each graph focuses on a single concept, we term those *focused entailment graphs* (Section 4).

In the core section of the paper, we present an algorithm that uses a global approach to learn the entailment relations of focused entailment graphs (Section 5). We define a global function and look for the graph that maximizes that function under a transitivity constraint. The optimization problem is formulated as an *Integer Linear Program* (*ILP*) and solved with an ILP solver. We show that this leads to an optimal solution with respect to the global function, and demonstrate that the algorithm outperforms methods that utilize only local information by more than 10%, as well as methods that employ a greedy optimization algorithm rather than an ILP solver (Section 6).

### 2 Background

**Entailment learning** Two information types have primarily been utilized to learn entailment rules between predicates: lexicographic resources and distributional similarity resources. Lexicographic resources are manually-prepared knowledge bases containing information about semantic relations between lexical items. WordNet (Fellbaum, 1998), by far the most widely used resource, specifies relations such as *hyponymy*, *derivation*, and *entailment* that can be used for semantic inference (Budanitsky and Hirst, 2006). WordNet has also been exploited to automatically generate a training set for a hyponym classifier (Snow et al., 2005), and we make a similar use of WordNet in Section 5.1.

Lexicographic resources are accurate but tend to have low coverage. Therefore, distributional similarity is used to learn broad-scale resources. Distributional similarity algorithms predict a semantic relation between two predicates by comparing the arguments with which they occur. Quite a few methods have been suggested (Lin and Pantel, 2001; Bhagat et al., 2007; Yates and Etzioni, 2009), which differ in terms of the specifics of the ways in which predicates are represented, the features that are extracted, and the function used to compute feature vector similarity. Details on such methods are given in Section 5.1.

**Global learning** It is natural to describe entailment relations between predicates by a graph. Nodes represent predicates, and edges represent entailment between nodes. Nevertheless, using a graph for global learning of entailment between predicates has attracted little attention. Recently, Szpektor and Dagan (2009) presented the resource *Argument-mapped WordNet*, providing entailment relations for predicates in WordNet. Their resource was built on top of WordNet, and makes simple use of WordNet's global graph structure: new rules are suggested by transitively chaining graph edges, and verified against corpus statistics.

The most similar work to ours is Snow et al.'s algorithm for taxonomy induction (2006). Snow et al.'s algorithm learns the hyponymy relation, under the constraint that it is a *transitive relation*. Their algorithm incrementally adds hyponyms to an existing taxonomy (WordNet), using a greedy search algorithm that adds at each step the set of hyponyms that maximize the probability of the evidence while respecting the transitivity constraint.

In this paper we tackle a similar problem of learning a transitive relation, but we use linear programming. A *Linear Program* (LP) is an optimization problem, where a linear function is minimized (or maximized) under linear constraints. If the

variables are integers, the problem is termed an *Integer Linear Program (ILP)*. Linear programming has attracted attention recently in several fields of NLP, such as semantic role labeling, summarization and parsing (Roth and tau Yih, 2005; Clarke and Lapata, 2008; Martins et al., 2009). In this paper we formulate the entailment graph learning problem as an Integer Linear Program, and find that this leads to an optimal solution with respect to the target function in our experiment.

## 3 Entailment Graph

This section presents an *entailment graph* structure, which resembles the graph in (Szpektor and Dagan, 2009).

The nodes of an entailment graph are propositional templates. A propositional template is a path in a dependency tree between two arguments of a common predicate<sup>1</sup> (Lin and Pantel, 2001; Szpektor and Dagan, 2008). Note that in a dependency parse, such a path passes through the predicate. We require that a variable appears in at least one of the argument positions, and that each sense of a polysemous predicate corresponds to a separate template (and a separate graph node): X  $\stackrel{subj}{\longleftrightarrow} treat \# 1 \stackrel{obj}{\longrightarrow} Y \text{ and } X \stackrel{subj}{\longleftrightarrow} treat \# 1 \stackrel{obj}{\longrightarrow} nau$ sea are propositional templates for the first sense of the predicate *treat*. An edge (u, v) represents the fact that template u entails template v. Note that the entailment relation transcends beyond hyponymy. For example, the template X is diagnosed with asthma entails the template X suffers from asthma, although one is not a hyponoym of the other. An example of an entailment graph is given in Figure 1, left.

Since entailment is a transitive relation, an entailment graph is *transitive*, i.e., if the edges (u, v)and (v, w) are in the graph, so is the edge (u, w). This is why we require that nodes be sensespecified, as otherwise transitivity does not hold: Possibly  $a \rightarrow b$  for one sense of  $b, b \rightarrow c$  for another sense of b, but  $a \not\rightarrow c$ .

Because graph nodes represent propositions, which generally have a clear truth value, we can assume that transitivity is indeed maintained along paths of any length in an entailment graph, as entailment between each pair of nodes either occurs or doesn't occur with very high probability. We support this further in section 4.1, where we show

<sup>&</sup>lt;sup>1</sup>We restrict our discussion to templates with two arguments, but generalization is straightforward.

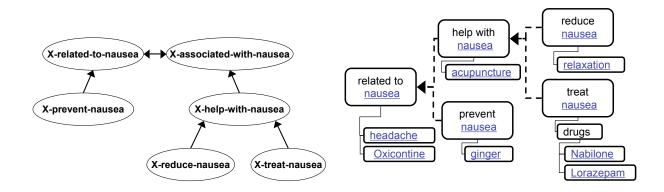


Figure 1: Left: An entailment graph. For clarity, edges that can be inferred by transitivity are omitted. Right: A hierarchical summary of propositions involving nausea as an argument, such as headache is related to nausea, acupuncture helps with nausea, and Lorazepam treats nausea.

that in our experimental setting the length of paths in the entailment graph is relatively small. while nausea is often accompanied by vomitting.

Transitivity implies that in each strong connectivity component<sup>2</sup> of the graph, all nodes are synonymous. Moreover, if we merge every strong connectivity component to a single node, the graph becomes a Directed Acyclic Graph (DAG), and the graph nodes can be sorted and presented hierarchically. Next, we show an application that leverages this property.

## 4 Motivating Application

In this section we propose an application that provides a hierarchical view of propositions extracted from a corpus, based on an entailment graph.

Organizing information in large collections has been found to be useful for effective information access (Kaki, 2005; Stoica et al., 2007). It allows for easier data exploration, and provides a compact view of the underlying content. A simple form of structural presentation is by a single hierarchy, e.g. (Hofmann, 1999). A more complex approach is hierarchical faceted metadata, where a number of concept hierarchies are created, corresponding to different facets or dimensions (Stoica et al., 2007).

Hierarchical faceted metadata categorizes *concepts* of a domain in several dimensions, but does not specify the *relations* between them. For example, in the health-care domain we might have facets for categories such as *diseases* and *symptoms*. Thus, when querying about *nausea*, one might find it is related to *vomitting* and *chicken pox*, but not that chicken pox is a *cause* of nausea,

We suggest that the prominent information in a text lies in the *propositions* it contains, which specify particular relations between the concepts. Propositions have been mostly presented through unstructured textual summaries or manually-constructed ontologies, which are expensive to build. We propose using the entailment graph structure, which describes entailment relations between predicates, to naturally present propositions hierarchically. That is, the entailment hierarchy can be used as an additional facet, which can improve navigation and provide a compact hierarchical summary of the propositions.

Figure 1 illustrates a scenario, on which we evaluate later our learning algorithm. Assume a user would like to retrieve information about a target concept such as *nausea*. We can extract the set of propositions where nausea is an argument automatically from a corprus, and learn an entailment graph over propositional templates derived from the extracted propositions, as illustrated in Figure 1, left. Then, we follow the steps in the process described in Section 3: merge synonymous nodes that are in the same strong connectivity component, and turn the resulting DAG into a predicate hierarchy, which we can then use to present the propositions (Figure 1, right). Note that in all propositional templates one argument is the target concept (nausea), and the other is a variable whose corpus instantiations can be presented according to another hierarchy (e.g. Nabilone and Lorazepam are types of drugs).

Moreover, new propositions are inferred from the graph by transitivity. For example, from the proposition '*relaxation reduces nausea*' we can in-

<sup>&</sup>lt;sup>2</sup>A strong connectivity component is a subset of nodes in the graph where there is a path from any node to any other node.

fer the proposition 'relaxation helps with nausea'.

## 4.1 Focused entailment graphs

The application presented above generates entailment graphs of a specific form: (1) Propositional templates have exactly one argument instantiated by the same entity (e.g. nausea). (2) The predicate sense is unspecified, but due to the rather small number of nodes and the instantiating argument, each predicate corresponds to a unique sense.

Generalizing this notion, we define a *focused entailment graph* to be an entailment graph where the number of nodes is relatively small (and consequently paths in the graph are short), and predicates have a single sense (so transitivity is maintained without sense specification). Section 5 presents an algorithm that given the set of nodes of a focused entailment graph learns its edges, i.e., the entailment relations between all pairs of nodes. The algorithm is evaluated in Section 6 using our proposed application. For brevity, from now on the term *entailment graph* will stand for *focused entailment graph*.

## 5 Learning Entailment Graph Edges

In this section we present an algorithm for learning the edges of an entailment graph given its set of nodes. The first step is preprocessing: We use a large corpus and WordNet to train an *entailment classifier* that estimates the likelihood that one propositional template entails another. Next, we can learn on the fly for any input graph: given the graph nodes, we employ a global optimization approach that determines the set of edges that maximizes the probability (or score) of the entire graph, given the edge probabilities (or scores) supplied by the entailment classifier and the graph constraints (transitivity and others).

### 5.1 Training an entailment classifier

We describe a procedure for learning an entailment classifier, given a corpus and a lexicographic resource (WordNet). First, we extract a large set of propositional templates from the corpus. Next, we represent each pair of propositional templates with a feature vector of various distributional similarity scores. Last, we use WordNet to automatically generate a training set and train a classifier.

**Template extraction** We parse the corpus with a dependency parser and extract all propositional templates from every parse tree, employing the procedure used by Lin and Pantel (2001). However, we only consider templates containing a predicate term and arguments<sup>3</sup>. The arguments are replaced with variables, resulting in propositional templates such as  $X \stackrel{subj}{\leftarrow} affect \stackrel{obj}{\longrightarrow} Y$ .

**Distributional similarity representation** We aim to train a classifier that for an input template pair  $(t_1, t_2)$  determines whether  $t_1$  entails  $t_2$ . A template pair is represented by a feature vector where each coordinate is a different distributional similarity score. There are a myriad of distributional similarity algorithms. We briefly describe those used in this paper, obtained through variations along the following dimensions:

Predicate representation Most algorithms measure the similarity between templates with two variables (*binary templates*) such as  $X \xleftarrow{subj} af$  $fect \xrightarrow{obj} Y$  (Lin and Pantel, 2001; Bhagat et al., 2007; Yates and Etzioni, 2009). Szpketor and Dagan (2008) suggested learning over templates with one variable (*unary templates*) such as  $X \xleftarrow{subj} af$ fect, and using them to estimate a score for binary templates.

*Feature representation* The features of a template are some representation of the terms that instantiated the argument variables in a corpus. Two representations are used in our experiment (see Section 6). Another variant occurs when using binary templates: a template may be represented by a pair of feature vectors, one for each variable (Lin and Pantel, 2001), or by a single vector, where features represent pairs of instantiations (Szpektor et al., 2004; Yates and Etzioni, 2009). The former variant reduces sparsity problems, while Yates and Etzioni showed the latter is more informative and performs favorably on their data.

Similarity function We consider two similarity functions: The Lin (2001) similarity measure, and the Balanced Inclusion (BInc) similarity measure (Szpektor and Dagan, 2008). The former is a symmetric measure and the latter is asymmetric. Therefore, information about the direction of entailment is provided by the BInc measure.

We then generate for any  $(t_1, t_2)$  features that are the 12 distributional similarity scores using all combinations of the dimensions. This is reminiscent of Connor and Roth (2007), who used the output of unsupervised classifiers as features for a supervised classifier in a verb disambiguation task.

<sup>&</sup>lt;sup>3</sup>Via a simple heuristic, omitted due to space limitations

Training set generation Following the spirit of Snow et al. (2005), WordNet is used to automatically generate a training set of positive (entailing) and negative (non-entailing) template pairs. Let T be the set of propositional templates extracted from the corpus. For each  $t_i \in T$  with two variables and a single predicate word w, we extract from WordNet the set H of direct hypernyms and synonyms of w. For every  $h \in H$ , we generate a new template  $t_i$  from  $t_i$  by replacing w with h. If  $t_i \in T$ , we consider  $(t_i, t_j)$  to be a positive example. Negative examples are generated analogously, by looking at direct co-hyponyms of w instead of hypernyms and synonyms. This follows the notion of "contrastive estimation" (Smith and Eisner, 2005), since we generate negative examples that are semantically similar to positive examples and thus focus the classifier's attention on identifying the boundary between the classes. Last, we filter training examples for which all features are zero, and sample an equal number of positive and negative examples (for which we compute similarity features), since classifiers tend to perform poorly on the minority class when trained on imbalanced data (Van Hulse et al., 2007; Nikulin, 2008).

#### 5.2 Global learning of edges

Once the entailment classifier is trained we learn the graph edges given its nodes. This is equivalent to learning all entailment relations between all propositional template pairs for that graph.

To learn edges we consider global constraints, which allow only certain graph topologies. Since we seek a global solution under transitivity and other constraints, linear programming is a natural choice, enabling the use of state of the art optimization packages. We describe two formulations of integer linear programs that learn the edges: one maximizing a global *score* function, and another maximizing a global *probability* function.

Let  $I_{uv}$  be an indicator denoting the event that node u entails node v. Our goal is to learn the edges E over a set of nodes V. We start by formulating the constraints and then the target functions.

The first constraint is that the graph must respect transitivity. Our formulation is equivalent to the one suggested by Finkel and Manning (2008) in a coreference resolution task:

$$\forall_{u,v,w\in V} I_{uv} + I_{vw} - I_{uw} \le 1$$

In addition, for a few pairs of nodes we have

strong evidence that one does not entail the other and so we add the constraint  $I_{uv} = 0$ . Combined with the constraint of transitivity this implies that there must be no path from u to v. This is done in the following two scenarios: (1) When two nodes u and v are identical except for a pair of words  $w_u$ and  $w_v$ , and  $w_u$  is an antonym of  $w_v$ , or a hypernym of  $w_v$  at distance  $\geq 2$ . (2) When two nodes u and v are transitive opposites, that is, if u = $X \stackrel{subj}{\longleftrightarrow} w \stackrel{obj}{\longrightarrow} Y$  and  $v = X \stackrel{obj}{\longleftrightarrow} w \stackrel{subj}{\longrightarrow} Y$ , for any word  $w^4$ .

Score-based target function We assume an entailment classifier estimating a positive score  $S_{uv}$ if it believes  $I_{uv} = 1$  and a negative score otherwise (for example, an SVM classifier). We look for a graph G that maximizes the sum of scores over the edges:

$$\hat{G} = \operatorname*{argmax}_{G} S(G)$$
$$= \operatorname*{argmax}_{G} \left( \sum_{u \neq v} S_{uv} I_{uv} \right) - \lambda |E|$$

where  $\lambda |E|$  is a regularization term reflecting the fact that edges are sparse. Note that this constant needs to be optimized on a development set.

**Probabilistic target function** Let  $F_{uv}$  be the features for the pair of nodes (u, v) and  $F = \bigcup_{u \neq v} F_{uv}$ . We assume an entailment classifier estimating the probability of an edge given its features:  $P_{uv} = P(I_{uv} = 1|F_{uv})$ . We look for the graph G that maximizes the posterior probability P(G|F):

$$\hat{G} = \operatorname*{argmax}_{G} P(G|F)$$

Following Snow et al., we make two independence assumptions: First, we assume each set of features  $F_{uv}$  is independent of other sets of features given the graph G, i.e.,  $P(F|G) = \prod_{u \neq v} P(F_{uv}|G)$ . Second, we assume the features for the pair (u, v) are generated by a distribution depending only on whether entailment holds for (u, v). Thus,  $P(F_{uv}|G) = P(F_{uv}|I_{uv})$ . Last, for simplicity we assume edges are independent and the prior probability of a graph is a product of the prior probabilities of the edge indicators:

<sup>&</sup>lt;sup>4</sup>We note that in some rare cases transitive verbs are indeed reciprocal, as in "*X marry Y*", but in the grand majority of cases reciprocal activities are not expressed using a transitive-verb structure.

 $P(G) = \prod_{u \neq v} P(I_{uv})$ . Note that although we assume edges are independent, dependency is still expressed using the transitivity constraint. We express P(G|F) using the assumptions above and Bayes rule:

$$P(G|F) \propto P(G)P(F|G)$$

$$= \prod_{u \neq v} [P(I_{uv})P(F_{uv}|I_{uv})]$$

$$= \prod_{u \neq v} P(I_{uv}) \frac{P(I_{uv}|F_{uv})P(F_{uv})}{P(I_{uv})}$$

$$\propto \prod_{u \neq v} P(I_{uv}|F_{uv})$$

$$= \prod_{(u,v)\in E} P_{uv} \cdot \prod_{(u,v)\notin E} (1 - P_{uv})$$

Note that the prior  $P(F_{uv})$  is constant with respect to the graph. Now we look for the graph that maximizes  $\log P(G|F)$ :

$$\hat{G} = \underset{G}{\operatorname{argmax}} \sum_{\substack{(u,v) \in E}} \log P_{uv} + \sum_{\substack{(u,v) \notin E}} \log(1 - P_{uv})$$
$$= \underset{G}{\operatorname{argmax}} \sum_{\substack{u \neq v}} [I_{uv} \cdot \log P_{uv}$$
$$+ (1 - I_{uv}) \cdot \log(1 - P_{uv})]$$
$$= \underset{G}{\operatorname{argmax}} \sum_{\substack{u \neq v}} \log \frac{P_{uv}}{1 - P_{uv}} \cdot I_{uv}$$

(in the last transition we omit the constant  $\sum_{u \neq v} \log(1 - P_{uv})$ ). Importantly, while the scorebased formulation contains a parameter  $\lambda$  that requires optimization, this probabilistic formulation is parameter free and does not utilize a development set at all.

Since the variables are binary, both formulations are integer linear programs with  $O(|V|^2)$ variables and  $O(|V|^3)$  transitivity constraints that can be solved using standard ILP packages.

Our work resembles Snow et al.'s in that both try to learn graph edges given a transitivity constraint. However, there are two key differences in the model and in the optimization algorithm. First, Snow et al.'s model attempts to determine the graph that maximizes the likelihood P(F|G)and not the posterior P(G|F). Therefore, their model contains an edge prior  $P(I_{uv})$  that has to be estimated, whereas in our model it cancels out. Second, they incrementally add hyponyms to a large taxonomy (WordNet) and therefore utilize a greedy algorithm, while we simultaneously learn all edges of a rather small graph and employ integer linear programming, which is more sound theoretically, and as shown in Section 6, leads to an optimal solution. Nevertheless, Snow et al.'s model can also be formulated as a linear program with the following target function:

$$\underset{G}{\operatorname{argmax}} \sum_{u \neq v} \log \frac{P_{uv} \cdot P(I_{uv} = 0)}{(1 - P_{uv}) \cdot P(I_{uv} = 1)} I_{uv}$$

Note that if the prior inverse odds  $k = \frac{P(I_{uv}=0)}{P(I_{uv}=1)} = 1$ , i.e.,  $P(I_{uv}=1) = 0.5$ , then this is equivalent to our probabilistic formulation. We implemented Snow et al's model and optimization algorithm and in Section 6.3 we compare our model and optimization algorithm to theirs.

### **6** Experimental Evaluation

This section presents our evaluation, which is geared for the application proposed in Section 4.

#### 6.1 Experimental setting

A health-care corpus of 632MB was harvested from the web and parsed with the Minipar parser (Lin, 1998). The corpus contains 2,307,585 sentences and almost 50 million word tokens. We used the Unified Medical Language System  $(UMLS)^5$  to annotate medical concepts in the cor-The UMLS is a database that maps natpus. ural language phrases to over one million concept identifiers in the health-care domain (termed CUIs). We annotated all nouns and noun phrases that are in the UMLS with their possibly multiple CUIs. We extracted all propositional templates from the corpus, where both argument instantiations are medical concepts, i.e., annotated with a CUI ( $\sim$ 50,000 templates). When computing distributional similarity scores, a template is represented as a feature vector of the CUIs that instantiate its arguments.

To evaluate the performance of our algorithm, we constructed 23 gold standard entailment graphs. First, 23 medical concepts, representing typical topics of interest in the medical domain, were manually selected from a list of the most frequent concepts in the corpus. For each concept, nodes were defined by extracting all propositional

<sup>&</sup>lt;sup>5</sup>http://www.nlm.nih.gov/research/umls

	Using a development set						Not using a development set					
	Edges			Propositions			Edges			Propositions		
	R	Р	$F_1$	R	Р	$F_1$	R	Р	F <sub>1</sub>	R	Р	$F_1$
LP	46.0	50.1	43.8	67.3	69.6	66.2	48.7	41.9	41.2	67.9	62.0	62.3
Greedy	45.7	37.1	36.6	64.2	57.2	56.3	48.2	41.7	41.0	67.8	62.0	62.4
Local-LP	44.5	45.3	38.1	65.2	61.0	58.6	69.3	19.7	26.8	82.7	33.3	42.6
Local <sub>1</sub>	53.5	34.9	37.5	73.5	50.6	56.1	92.9	11.1	19.7	95.4	18.6	30.6
Local <sub>2</sub>	52.5	31.6	37.7	69.8	50.0	57.1	63.2	24.9	33.6	77.7	39.3	50.5
Local <sup>*</sup>	53.5	38.0	39.8	73.5	54.6	59.1	92.6	11.3	20.0	95.3	18.9	31.1
Local <sup>*</sup>	52.5	32.1	38.1	69.8	50.6	57.4	63.1	25.5	34.0	77.7	39.9	50.9
WordNet	-	-	-	-	-	-	10.8	44.1	13.2	39.9	72.4	47.3

Table 1: Results for all experiments

templates for which the target concept instantiated an argument at least K(= 3) times (average number of graph nodes=22.04, std=3.66, max=26, min=13).

Ten medical students constructed the gold standard of graph edges. Each concept graph was annotated by two students. Following RTE-5 practice (Bentivogli et al., 2009), after initial annotation the two students met for a reconciliation phase. They worked to reach an agreement on differences and corrected their graphs. Inter-annotator agreement was calculated using the Kappa statistic (Siegel and Castellan, 1988) both before ( $\kappa = 0.59$ ) and after ( $\kappa = 0.9$ ) reconciliation. 882 edges were included in the 23 graphs out of a possible 10,364, providing a sufficiently large data set. The graphs were randomly split into a development set (11 graphs) and a test set  $(12 \text{ graphs})^6$ . The entailment graph fragment in Figure 1 is from the gold standard.

The graphs learned by our algorithm were evaluated by two measures, one evaluating the graph directly, and the other motivated by our application: (1)  $F_1$  of the learned edges compared to the gold standard edges (2) Our application provides a summary of propositions extracted from the corpus. Note that we infer new propositions by propagating inference transitively through the graph. Thus, we compute  $F_1$  for the set of propositions inferred from the learned graph, compared to the set inferred based on the gold standard graph. For example, given the proposition from the corpus 'relaxation reduces nausea' and the edge 'X reduce nausea  $\rightarrow$  X help with nausea', we evaluate the set { 'relaxation reduces nausea', 'relaxation *helps with nausea'*. The final score for an algorithm is a macro-average over the 12 graphs of the test set.

#### 6.2 Evaluated algorithms

Local algorithms We described 12 distributional similarity measures computed over our corpus (Section 5.1). For each measure we computed for each template t a list of templates most similar to t (or entailing t for directional measures). In addition, we obtained similarity lists learned by Lin and Pantel (2001), and replicated 3 similarity measures learned by Szpektor and Dagan (2008), over the RCV1 corpus<sup>7</sup>. For each distributional similarity measure (altogether 16 measures), we learned a graph by inserting any edge (u, v), when u is in the top K templates most similar to v. We also omitted edges for which there was strong evidence that they do not exist, as specified by the constraints in Section 5.2. Another local resource was Word-Net where we inserted an edge (u, v) when v was a direct hypernym or synonym of u. For all algorithms, we added all edges inferred by transitivity.

**Global algorithms** We experimented with all 6 combinations of the following two dimensions: (1) Target functions: score-based, probabilistic and Snow et al.'s (2) Optimization algorithms: Snow et al.'s greedy algorithm and a standard ILP solver. A training set of 20,144 examples was automatically generated, each example represented by 16 features using the distributional similarity measures mentioned above. SVMperf (Joachims, 2005) was used to train an SVM classifier yielding  $S_{uv}$ , and the SMO classifier from WEKA (Hall et al., 2009) estimated  $P_{uv}$ . We used the *lpsolve*<sup>8</sup> package to solve the linear programs. In all results, the relaxation  $\forall_{u,v} 0 \leq I_{uv} \leq 1$  was used, which guarantees an optimal output solution. In

<sup>&</sup>lt;sup>6</sup>Test set concepts were: asthma, chemotherapy, diarrhea, FDA, headache, HPV, lungs, mouth, salmonella, seizure, smoking and X-ray.

<sup>&</sup>lt;sup>7</sup>http://trec.nist.gov/data/reuters/reuters.html. The similarity lists were computed using: (1) Unary templates and the Lin function (2) Unary templates and the BInc function (3) Binary templates and the Lin function

<sup>&</sup>lt;sup>8</sup>http://lpsolve.sourceforge.net/5.5/

	Global=T/Local=F	Global=F/Local=T
GS = T	50	143
GS = F	140	1087

 Table 2: Comparing disagreements between the best local and global algorithms against the gold standard

all experiments the output solution was integer, and therefore it is optimal. Constructing graph nodes and learning its edges given an input concept took 2-3 seconds on a standard desktop.

### 6.3 Results and analysis

Table 1 summarizes the results of the algorithms. The left half depicts methods where the development set was needed to tune parameters, and the right half depicts methods that do not require a (manually created) development set at all. Hence, our score-based LP (*tuned-LP*), where the parameter  $\lambda$  is tuned, is on the left, and the probabilistic LP (*untuned-LP*) is on the right. The row *Greedy* is achieved by using the greedy algorithm instead of *lpsolve*. The row *Local-LP* is achieved by omitting global transitivity constraints, making the algorithm completely local. We omit Snow et al.'s formulation, since the optimal prior inverse odds *k* was almost exactly 1, which conflates with untuned-LP.

The rows  $Local_1$  and  $Local_2$  present the best distributional similarity resources. Local<sub>1</sub> is achieved using binary templates, the *Lin* function, and a single vector with feature pairs. Local<sub>2</sub> is identical but employs the *BInc* function. *Local*<sup>\*</sup><sub>1</sub> and *Local*<sup>\*</sup><sub>2</sub> also exploit the local constraints mentioned above. Results on the left were achieved by optimizing the top-*K* parameter on the development set, and on the right by optimizing on the training set automatically generated from Word-Net.

The global methods clearly outperform local methods: Tuned-LP outperforms significantly all local methods that require a development set both on the edges  $F_1$  measure (p<.05) and on the propositions  $F_1$  measure (p<.01)<sup>9</sup>. The untuned-LP algorithm also significantly outperforms all local methods that do not require a development set on the edges  $F_1$  measure (p<.05) and on the propositions  $F_1$  measure (p<.05) and on the deges of the propositions  $F_1$  measure (p<.05) and on the propositions  $F_1$  measure (p<.05) and on the propositions  $F_1$  measure (p<.05) and on the propositions  $F_1$  measure (p<.01). Omitting the global transitivity constraints decreases performance, as shown by *Local-LP*. Last, local methods

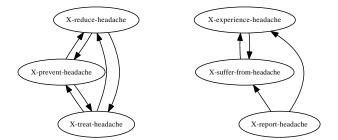


Figure 2: Subgraph of tuned-LP output for "headache"

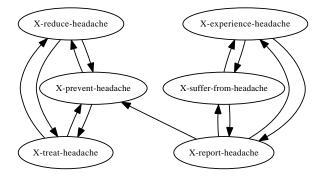


Figure 3: Subgraph of Local<sup>\*</sup><sub>1</sub> output for "headache"

ods are sensitive to parameter tuning and in the absence of a development set their performance dramatically deteriorates.

To further establish the merits of global algorithms, we compare (Table 2) tuned-LP, the best global algorithm, with Local<sup>\*</sup><sub>1</sub>, the best local algorithm. The table considers all edges where the two algorithms disagree, and counts how many are in the gold standard and how many are not. Clearly, tuned-LP is superior at avoiding wrong edges (false positives). This is because tuned-LP refrains from adding edges that subsequently induce many undesirable edges through transitivity. Figures 2 and 3 illustrate this by comparing tuned-LP and  $Local_1^*$  on a subgraph of the Headache concept, before adding missing edges to satisfy transitivity to  $Local_1^*$ . Note that  $Local_1^*$ inserts a single wrong edge X-report-headache  $\rightarrow$ X-prevent-headache, which leads to adding 8 more wrong edges. This is the type of global consideration that is addressed in an ILP formulation, but is ignored in a local approach and often overlooked when employing a greedy algorithm. Figure 2 also illustrates the utility of a local entailment graph for information presentation. Presenting information according to this subgraph distinguishes between propositions dealing with headache treatments and

<sup>&</sup>lt;sup>9</sup>We tested significance using the two-sided Wilcoxon rank test (Wilcoxon, 1945)

propositions dealing with headache risk groups.

Comparing our use of an ILP algorithm to the greedy one reveals that tuned-LP significantly outperforms its greedy counterpart on both measures (p<.01). However, untuned-LP is practically equivalent to its greedy counterpart. This indicates that in this experiment the greedy algorithm provides a good approximation for the optimal solution achieved by our LP formulation.

Last, when comparing WordNet to local distributional similarity methods, we observe low recall and high precision, as expected. However, global methods achieve much higher recall than WordNet while maintaining comparable precision.

The results clearly demonstrate that a global approach improves performance on the entailment graph learning task, and the overall advantage of employing an ILP solver rather than a greedy algorithm.

## 7 Conclusion

This paper presented a global optimization algorithm for learning entailment relations between predicates represented as propositional templates. We modeled the problem as a graph learning problem, and searched for the best graph under a global transitivity constraint. We used Integer Linear Programming to solve the optimization problem, which is theoretically sound, and demonstrated empirically that this method outperforms local algorithms as well as a greedy optimization algorithm on the graph learning task.

Currently, we are investigating a generalization of our probabilistic formulation that includes a prior on the edges, and the relation of this prior to the regularization term introduced in our scorebased formulation. In future work, we would like to learn general entailment graphs over a large number of nodes. This will introduce a challenge to our current optimization algorithm due to complexity issues, and will require careful handling of predicate ambiguity. Additionally, we will investigate novel features for the entailment classifier. This paper used distributional similarity, but other sources of information are likely to improve performance further.

### Acknowledgments

We would like to thank Roy Bar-Haim, David Carmel and the anonymous reviewers for their useful comments. We also thank Dafna Berant and the nine students who prepared the gold standard data set. This work was developed under the collaboration of FBK-irst/University of Haifa and was partially supported by the Israel Science Foundation grant 1112/08. The first author is grateful to the Azrieli Foundation for the award of an Azrieli Fellowship, and has carried out this research in partial fullIment of the requirements for the Ph.D. degree.

### References

- Luisa Bentivogli, Ido Dagan, Hoa Trang Dang, Danilo Giampiccolo, and Bernarde Magnini. 2009. The fifth Pascal recognizing textual entailment challenge. In *Proceedings of TAC-09*.
- Rahul Bhagat, Patrick Pantel, and Eduard Hovy. 2007. LEDIR: An unsupervised algorithm for learning directionality of inference rules. In *Proceedings of EMNLP-CoNLL*.
- Alexander Budanitsky and Graeme Hirst. 2006. Evaluating wordnet-based measures of lexical semantic relatedness. *Computational Linguistics*, 32(1):13– 47.
- James Clarke and Mirella Lapata. 2008. Global inference for sentence compression: An integer linear programming approach. *Journal of Artificial Intelligence Research*, 31:273–381.
- Michael Connor and Dan Roth. 2007. Context sensitive paraphrasing with a single unsupervised classifier. In *Proceedings of ECML*.
- Ido Dagan, Bill Dolan, Bernardo Magnini, and Dan Roth. 2009. Recognizing textual entailment: Rational, evaluation and approaches. *Natural Language Engineering*, 15(4):1–17.
- Christiane Fellbaum, editor. 1998. WordNet: An Electronic Lexical Database (Language, Speech, and Communication). The MIT Press.
- Jenny Rose Finkel and Christopher D. Manning. 2008. Enforcing transitivity in coreference resolution. In *Proceedings of ACL-08: HLT, Short Papers*.
- Mark Hall, Eibe Frank, Geoffrey Holmes, Bernhard Pfahringer, Peter Reutemann, and Ian H. Witten. 2009. The WEKA data mining software: An update. *SIGKDD Explorations*, 11(1).
- Thomas Hofmann. 1999. The cluster-abstraction model: Unsupervised learning of topic hierarchies from text data. In *Proceedings of IJCAI*.
- Thorsten Joachims. 2005. A support vector method for multivariate performance measures. In *Proceedings* of *ICML*.

- Mika Kaki. 2005. Findex: Search results categories help users when document ranking fails. In *Proceedings of CHI*.
- Dekang Lin and Patrick Pantel. 2001. Discovery of inference rules for question answering. *Natural Language Engineering*, 7(4):343–360.
- Dekang Lin. 1998. Dependency-based evaluation of Minipar. In Proceedings of the Workshop on Evaluation of Parsing Systems at LREC.
- Andre Martins, Noah Smith, and Eric Xing. 2009. Concise integer linear programming formulations for dependency parsing. In *Proceedings of ACL*.
- Vladimir Nikulin. 2008. Classification of imbalanced data with random sets and mean-variance filtering. *IJDWM*, 4(2):63–78.
- Dan Roth and Wen tau Yih. 2005. Integer linear programming inference for conditional random fields. In *Proceedings of ICML*, pages 737–744.
- Satoshi Sekine. 2005. Automatic paraphrase discovery based on context and keywords between ne pairs. In *Proceedings of IWP*.
- Sideny Siegel and N. John Castellan. 1988. Nonparametric Statistics for the Behavioral Sciences. McGraw-Hill, New-York.
- Noah Smith and Jason Eisner. 2005. Contrastive estimation: Training log-linear models on unlabeled data. In *Proceedings of ACL*.
- Rion Snow, Daniel Jurafsky, and Andrew Y. Ng. 2005. Learning syntactic patterns for automatic hypernym discovery. In *Proceedings of NIPS*.
- Rion Snow, Daniel Jurafsky, and Andrew Y. Ng. 2006. Semantic taxonomy induction from heterogenous evidence. In *Proceedings of ACL*.
- Emilia Stoica, Marti Hearst, and Megan Richardson. 2007. Automating creation of hierarchical faceted metadata structures. In *Proceedings of NAACL-HLT*.
- Idan Szpektor and Ido Dagan. 2008. Learning entailment rules for unary templates. In *Proceedings of COLING*.
- Idan Szpektor and Ido Dagan. 2009. Augmenting wordnet-based inference with argument mapping. In *Proceedings of TextInfer-2009*.
- Idan Szpektor, Hristo Tanev, Ido Dagan, and Bonaventura Coppola. 2004. Scaling web-based acquisition of entailment relations. In *Proceedings of EMNLP*.
- Jason Van Hulse, Taghi Khoshgoftaar, and Amri Napolitano. 2007. Experimental perspectives on learning from imbalanced data. In *Proceedings of ICML*.

- Frank Wilcoxon. 1945. Individual comparisons by ranking methods. *Biometrics Bulletin*, 1:80–83.
- Alexander Yates and Oren Etzioni. 2009. Unsupervised methods for determining object and relation synonyms on the web. *Journal of Artificial Intelligence Research*, 34:255–296.